Applications security in manycore platform: from operating system to hypervisor

Mehdi Aichouch¹, Clément Devigne², Guy Gogniat³, Maria Mendez³

¹CEA, Saclay, ²LIP6, Jussieu, ³Lab-STICC, Lorient TSUNAMY Project (ANR)

CryptArchi'2015, Leuven, Belgium - June 29th, 2015





Manycore platform for trusted computing

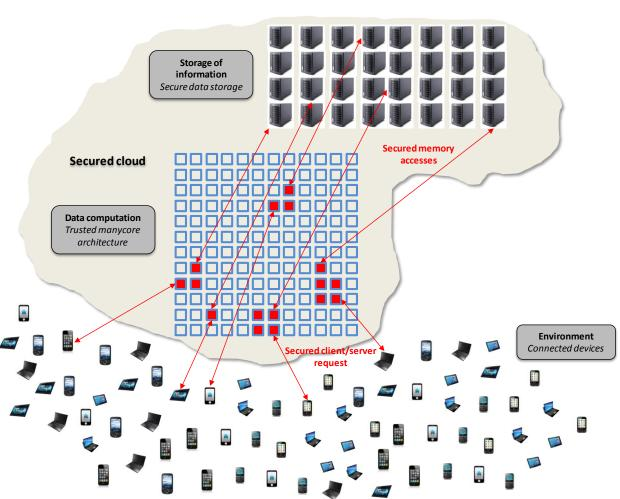
• Context of cloud computing

- Many requests requiring security services
- Secure data storage

Need of high performance and high security

- Enhance manycore platforms with cryptoprocessors
- Virtual machines isolation

Applications isolation



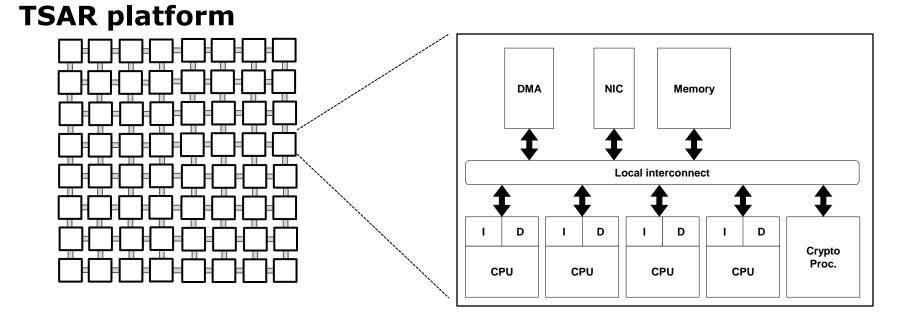


Trusted platform for secure execution

Hundreds of clusters composed of

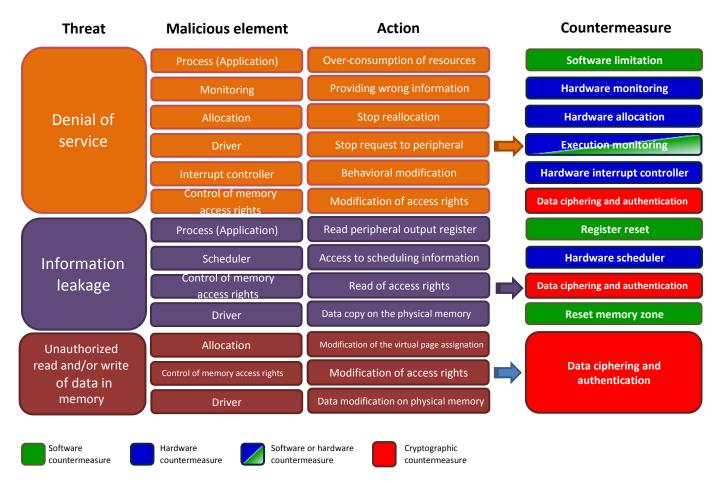
- Processing elements
- Cryptoprocessor

Distributed memory





Countermeasures depend on TCB (attack surface)





Main issues

- How to build a blind hypervisor?
- How to securely deploy virtual machines?
- How to securely map applications within one virtual machine?
- TSUNAMY project addresses these issues relying on TSAR manycore platform and ALMOS operating system
 - <u>https://www-soc.lip6.fr/trac/tsar</u>
 - <u>https://www-soc.lip6.fr/trac/almos</u>





Agenda

• Part1: Blind hypervisor in a nutshell

Mehdi Aichouch

• Part2: Executing Secured Virtual Machines within a Manycore Architecture

Clément Devigne

• Part3: Secure application deployment

Maria Mendez













Part1: Blind hypervisor in a nutshell

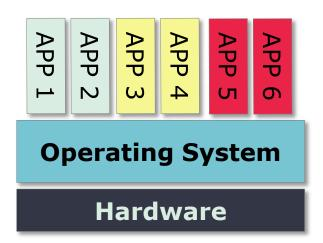
Mehdi Aichouch





Background

- . Traditional computing systems
 - **Operating System** deployed on bare hardware
 - User applications installed on top of an operating system



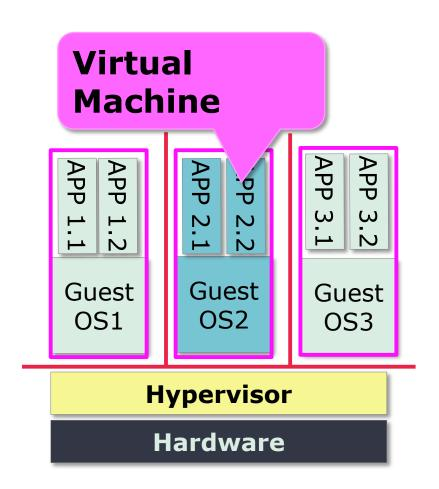




Virtualization

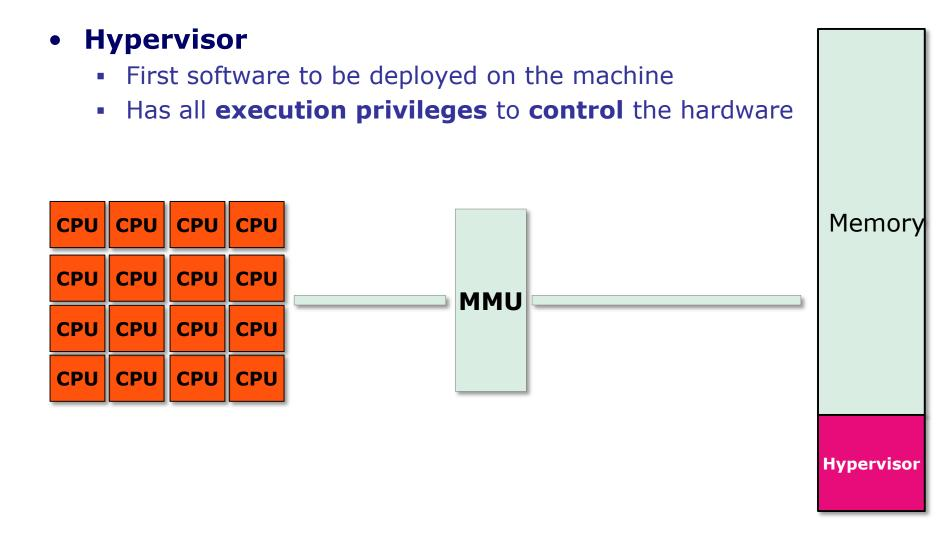
- Hypervisor deployed on the hardware
 - provides virtual machine
 - Virtual **processor**
 - Virtual **memory**
 - Virtual I/O devices
 - manages a set of protected and isolated virtual machines
- Uses cases

- Multiple operating systems deployed simultaneously on the same hardware
- Run legacy OS/application on new hardware
- Cost reduction through resources sharing



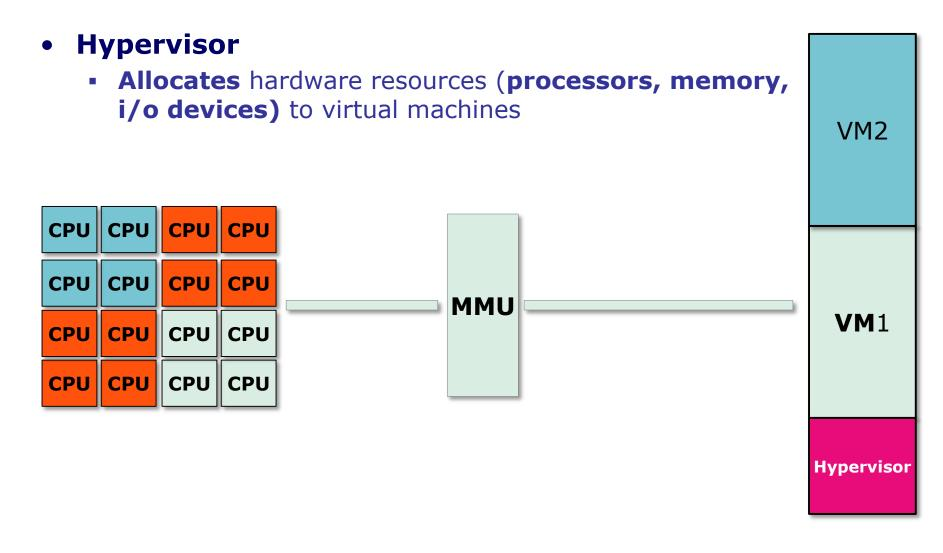


Hypervisor functionality





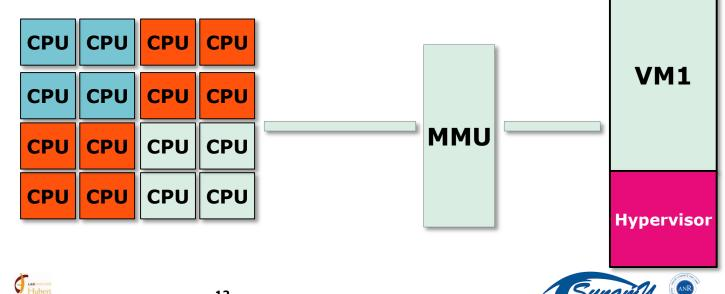
Hypervisor functionality





Problem

- Hypervisor has access to virtual machines' memory partitions
- If it is **compromised** by a **malicious** attacker
 - e.g. BUG exploitation results in an escalation of privilege
- It can do everything including **inspecting secret data**
- Hypervisor can not be trusted



VM2

Blind Hypervisor

• Goal

- Guarantee the confidentiality and integrity of VM's content even if Hypervisor not trusted
 - **Confidentiality** means no read access permission
 - Integrity means no write access permission

Protection scope

- Software attacks from virtual machines and hypervisor are avoided
- Do not address physical attacks





Blind Hypervisor

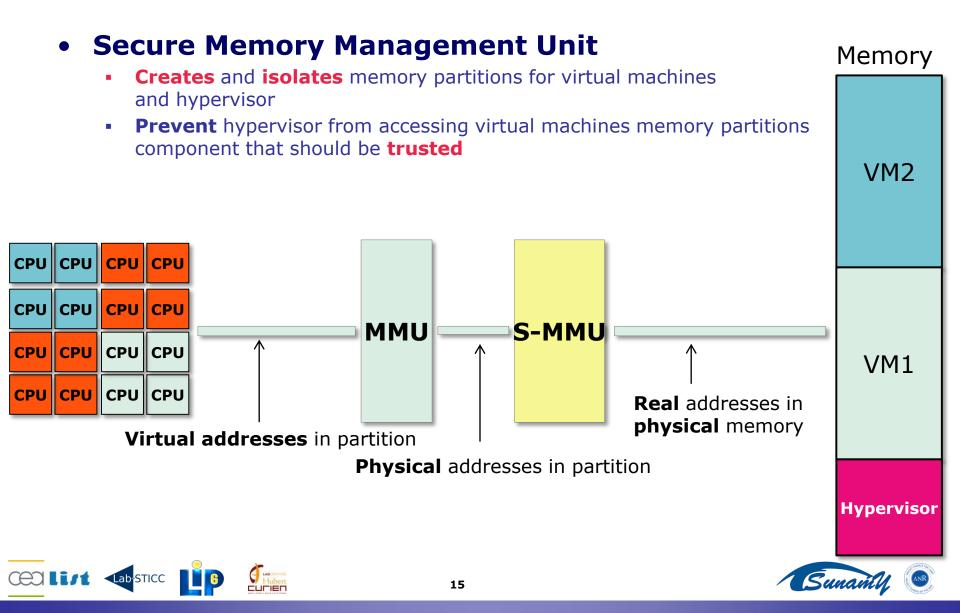
• Design

- 1. Prevent a hypervisor from accessing virtual machines memory partitions
- 2. Virtual Machine **content** should be **encrypted** when stored on a hard disk or retrieved from a network
- 3. Without **affecting** the original runtime **performance**
- 4. Rely on a set of hardware assisted techniques
 - hardware intrusiveness trade-offs

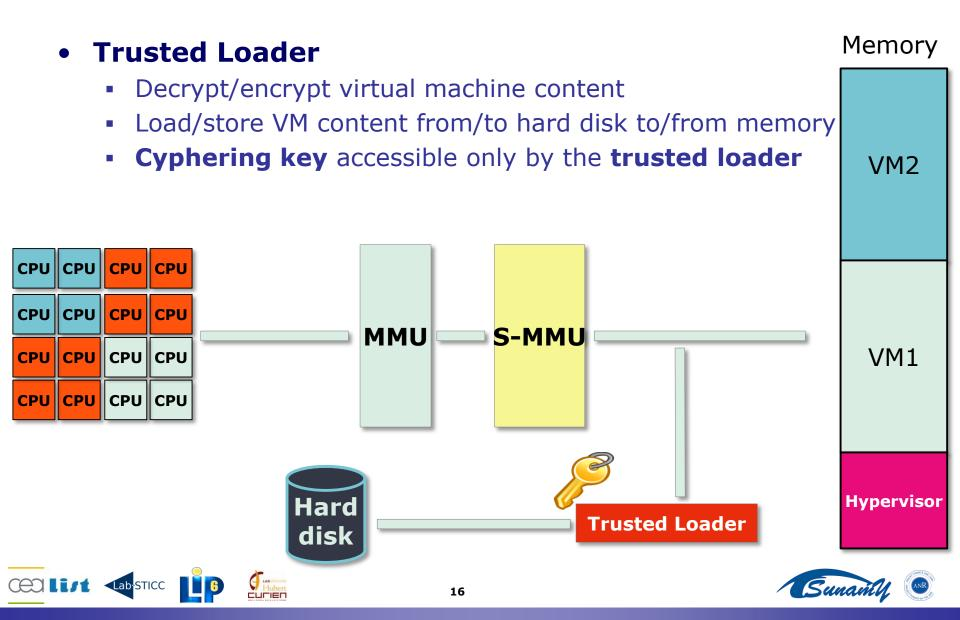




Hardware Extension



Hardware Extension



Blind Hypervisor Functionality

- Hypervisor configures **Secure-MMU**
 - After activation of secure-MMU, hypervisor can not access VMs memory partitions
- Hypervisor commands Trusted Loader
 - Decryption or Encryption of virtual machine content takes places only during virtual machine load or store
- Hypervisor starts **virtual machines**
 - Active virtual machine accesses only its memory partition





Blind Hypervisor features

- Hypervisor not **trusted**
- Able to guarantee security properties such as confidentiality and integrity of virtual machines
- Do not impact performance
 - Code and Data of active virtual machine are loaded in clear text into memory
 - No on-the-fly encryption of code and data required
- Implementation on the **TSAR** manycore architecture
 - Please see details in the next presentation





Part2: Executing Secured Virtual Machines within a Manycore Architecture



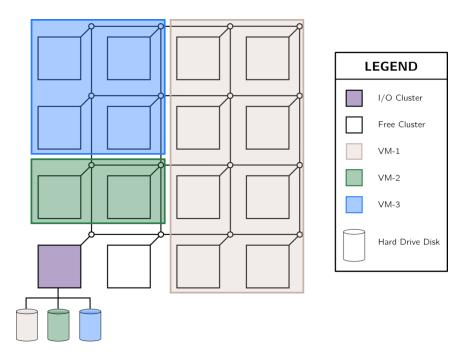






Objectives

Cellist Labsticc



- Example of a TSUNAMY platform with 3 virtual machines deployed
- Each virtual machine has an exclusive IOC channel.
- Each disk contains a bootloader, the kernel code and user applications.

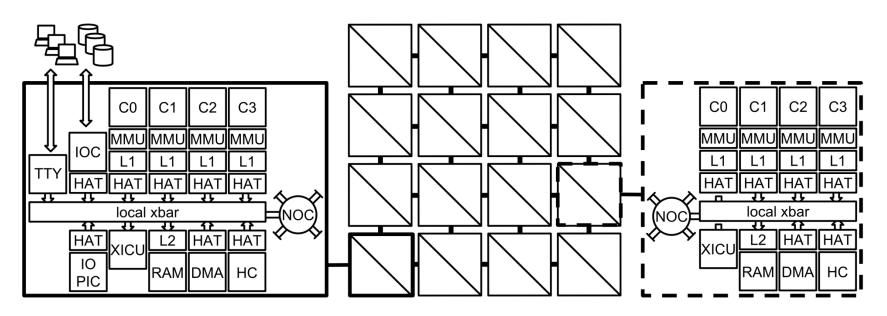


- The hypervisor manages all the Virtual Machines (VM)
- The hypervisor is blind (i.e. it is not able to access VM resources after their configuration)
- VMs do not share any core or memory bank
- Three address spaces: virtual, physical and machine





TSUNAMY Architecture



All clusters contain:

- 4 MIPS cores with their first level caches
- 1 second level (L2) cache
- 2 internal peripherals: an interrupt controller including timer functions (XICU) and a DMA controller

A local crossbar

The Hardware Address Translator (HAT)

- The I/O cluster additionally contains:
 - A terminal controller (TTY)
 - A hard-drive disk controller (IOC)
 - A Programmable Interrupt Controller (PIC)



Memory Management Unit

- A MMU generally uses a translation cache (called TLB) to speed up address translation
 - Non negligible hardware overhead, including the logic to manage the TLB misses
 - Slower to perform address translation because of the TLB misses overhead
- The hypervisor must create the page table for the memory allocated to a virtual machine and store it into a memory space non accessible by itself nor any virtual machine
- Translation with a page granularity (e.g. 4KB)
 - Useful when virtual machines share memory banks
 - but this is not within our hypothesis to physically isolate the virtual machines





Hardware Address Translator

- HAT performs the translation from physical addresses to machine addresses
- Configured once by the hypervisor at the start of an operating system and placed behind each initiator in the architecture
- HAT only needs topology information to perform address translation
- HAT operates with a coarser granularity (cluster granularity)

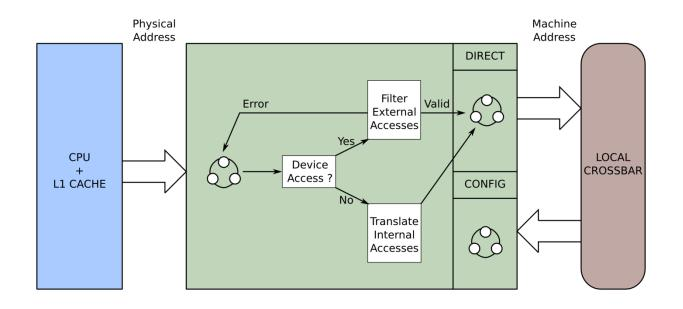




HAT: Overview

Two types of addresses target

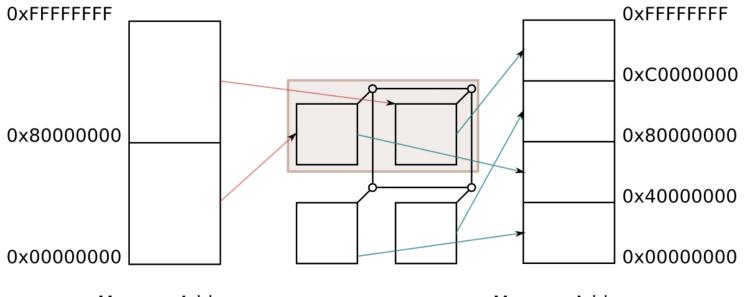
- module included in a cluster of the same virtual machine (*internal access*)
- peripheral outside the virtual machine (*external access*)







Memory Space Distribution

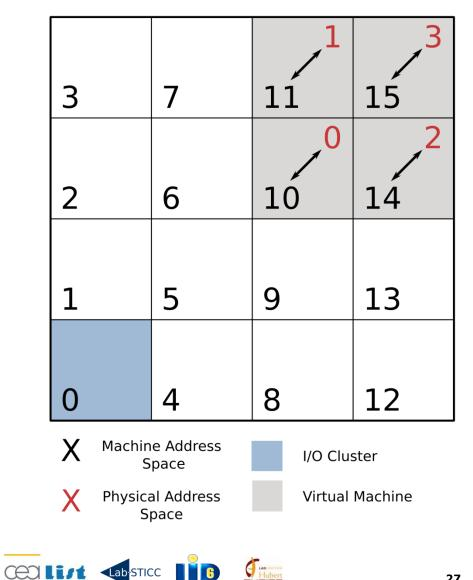


Memory Address Space (VM's view)

Memory Address Space (Machine's view)



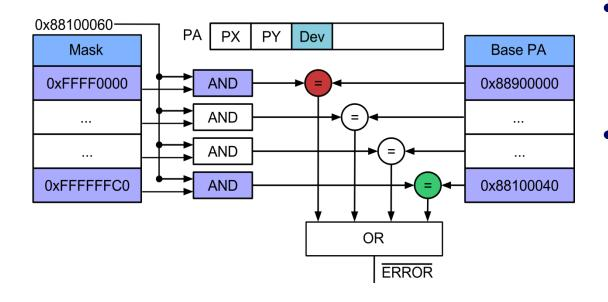
HAT: Internal Accesses Mechanism



- Most significant bits • (MSB) define the cluster coordinates (X; Y)
- The address translation consists only in changing the MSB



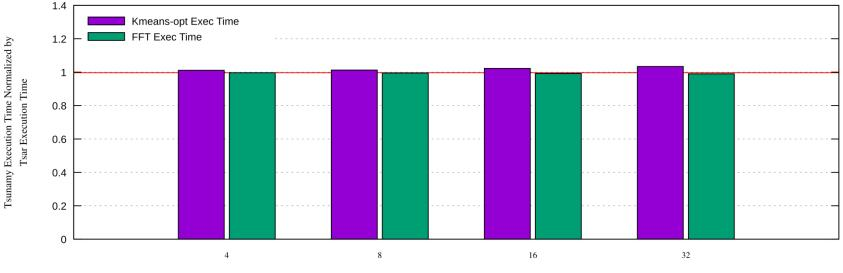
HAT: External Accesses Mechanism



- 1 bit defines if the request targets a peripheral (DEV bit)
 - 2 tables into the HAT handle peripheral accesses
 - Base Physical Address table
 - Mask table



Preliminary results



Overhead in Cycles for Applications Executed on Tsunamy Architecture

Number of Cores

• Average overhead : < 3%





Part3: Secure application deployment

Maria Mendez





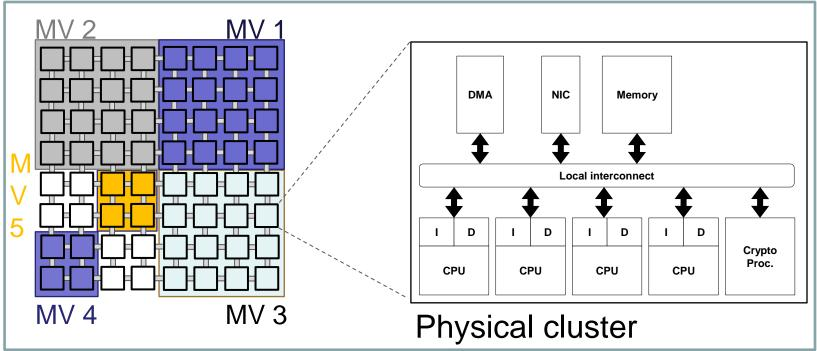


Trusted Virtual Machines (VM)

TSAR Architecture

CULLEL

Cellist Laberticc

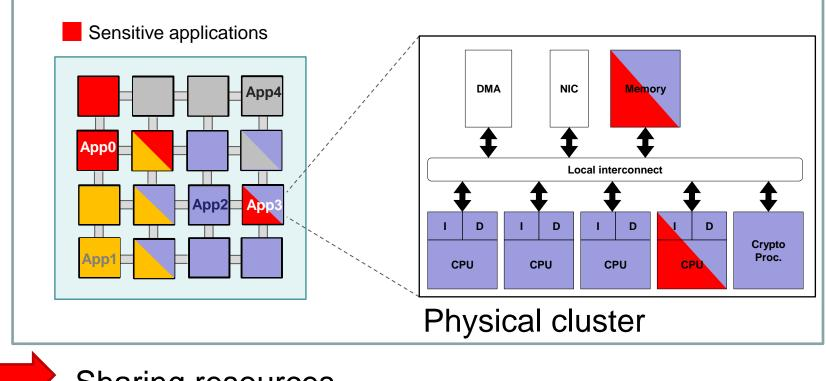




Inside a trusted virtual machine

Are the applications securely deployed?

TSAR Architecture





ceali/t

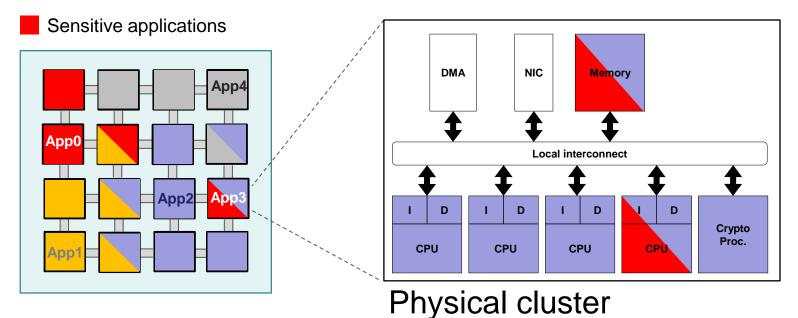
Lab



Threat model

A Sharing resources

- Denial of Services attacks (DoS)
- Leakage of Information attacks (Communication and Cache Side-Channel Attacks (SCA))



J. Demme and S. Sethumadhavan. Side-channel vulnerability metrics: Svf vs . csv. In WDDD, 2014

Y. W. and G. E. Suh. Efficient timing channel protection for onchip networks. In NOCS 12 Proceedings of the 2012 IEEE/ACM Sixth International Symposium on Networks-on-Chip, pages 142–151, 2012

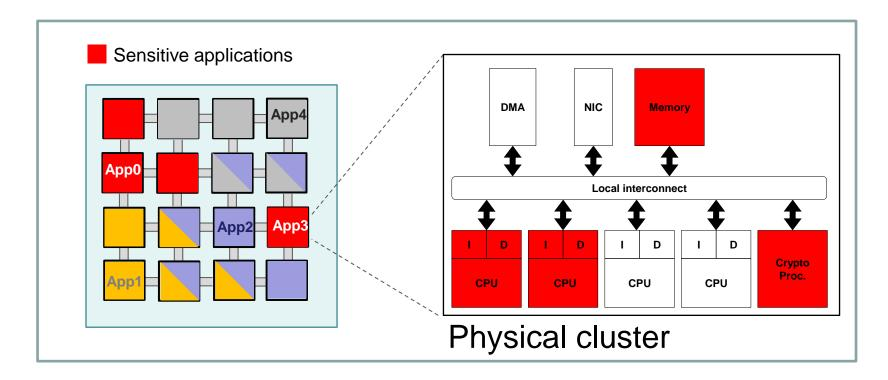
M. J. Sepulveda et al. Protection for SoC Time-Driven Attacks," / Embedded Systems Letters, IEEE/ , vol.7, no.1, pp.7,10, March 2015





Physical isolation

Objective: Physically isolate sensitive applications in order to avoid Cache SCA and DoS attacks







ALMOS services extension

Monitoring New user application mapping Task (thread, fork) mapping Memory allocation (level 2 cache)

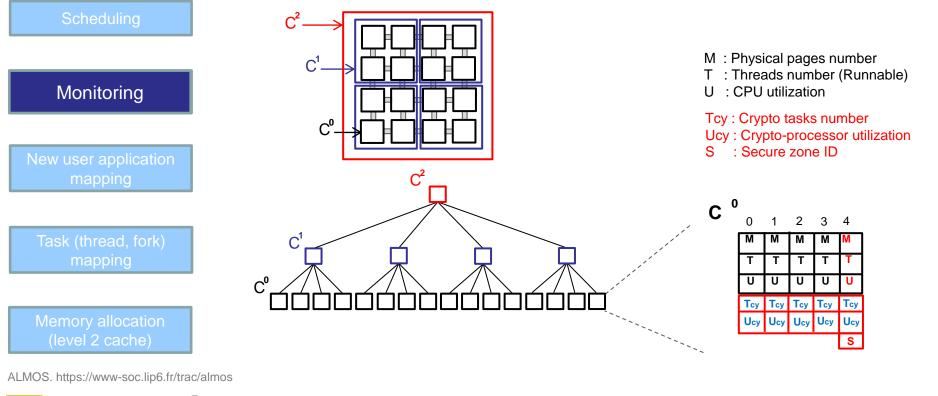
ALMOS. https://www-soc.lip6.fr/trac/almos





ALMOS services extension

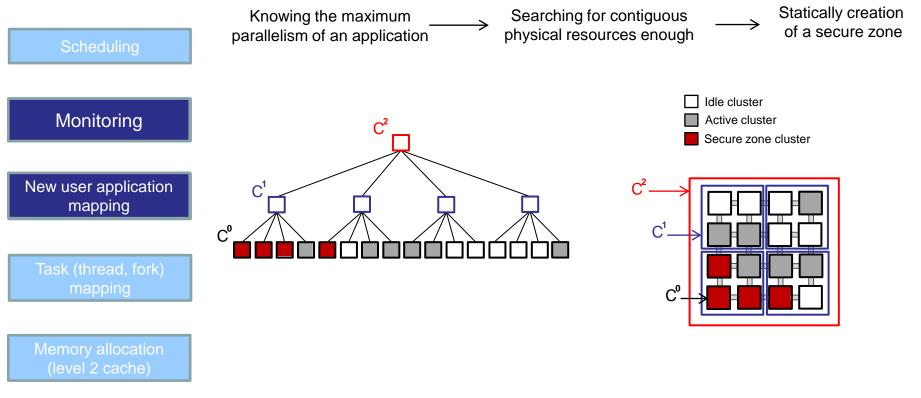
Distributed Quaternary Decision Tree (DQDT) adapted for cryptoprocessors and secure zones





ALMOS services extension

New secure zone creation service



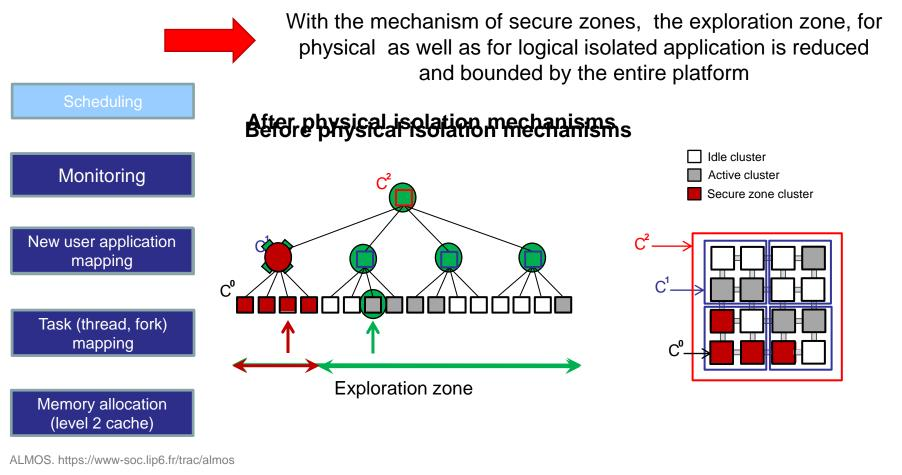
ALMOS. https://www-soc.lip6.fr/trac/almos





ALMOS services extension

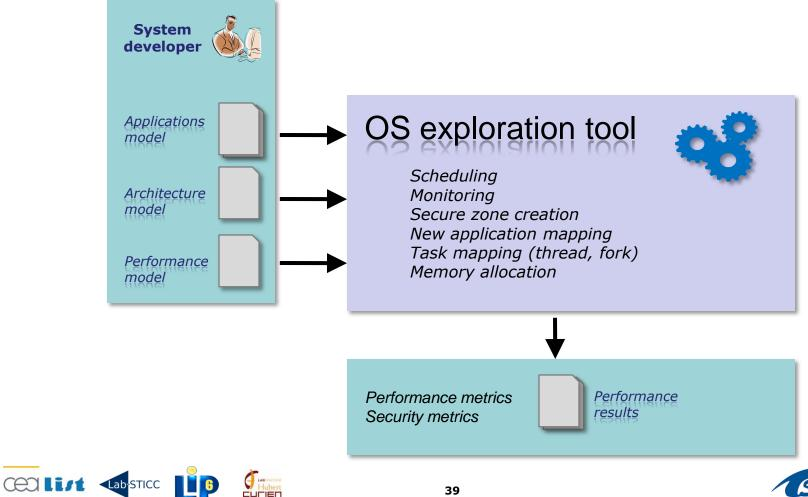
cellist.





OS exploration tool

Models based exploration tool

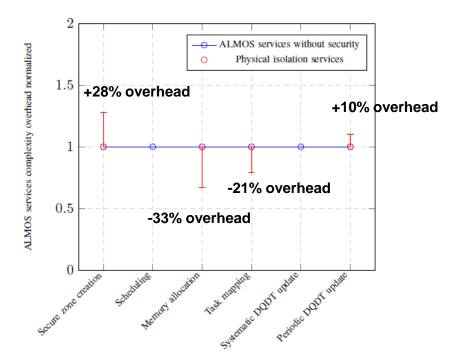




Experimental protocol

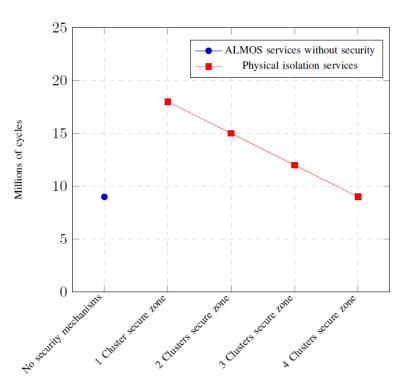
Synthetic applications Evaluation on 2x2 and 4x4 physical clusters architectures, each physical cluster containing 4 CPUs

1. Performance overhead evaluation of atomic ALMOS extended services normalized by original ALMOS services





2. Comparison between original and security enhanced ALMOS services with no architecture load.



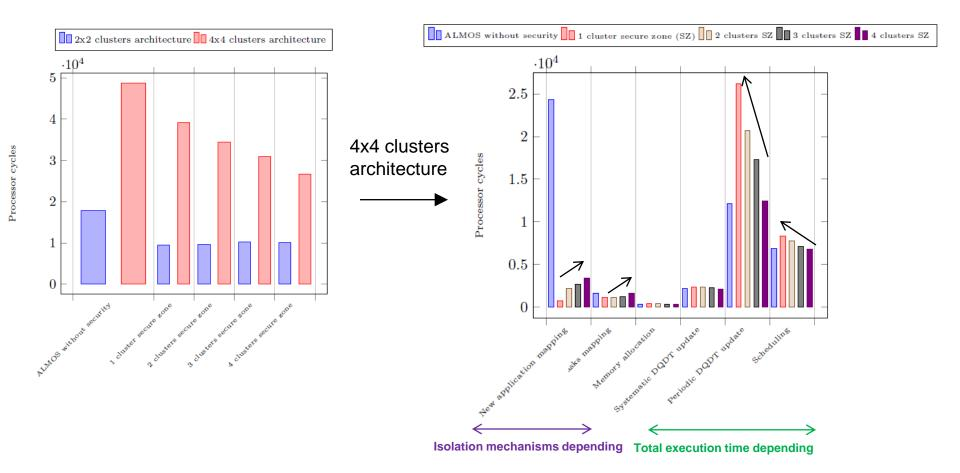
A. Performance (total execution time) of an application intended to be physically isolated





Cellist Lab-STICC

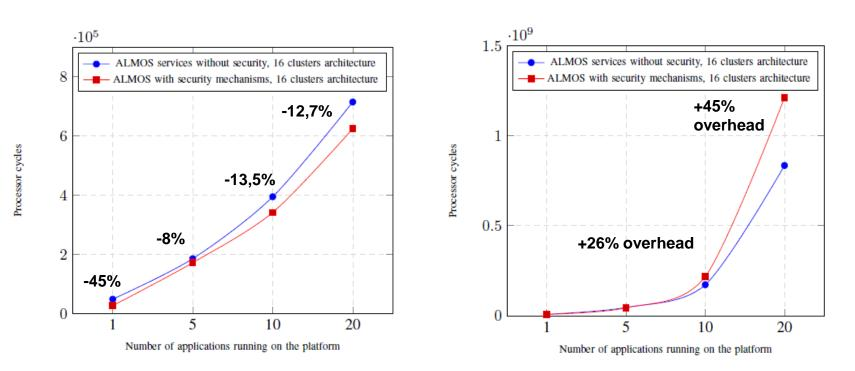
B. Performance of the security enhanced ALMOS services





A. ALMOS services performance

3. Comparison between original and security enhanced ALMOS services according to the number of applications running on the platform (one single application isolated on a 4x4 clusters architecture)



B. Execution time of non isolated applications



- The TSUNAMY project addresses the problem of secure handling of personal data and privacy in manycore architectures
- It proposes a solution to execute many independent applications in parallel, safely and ensuring respect for the privacy of users
- It proposes mechanisms for logical and physical isolation to ensure execution of partitioned applications
- It develops strategies for dynamically distributing applications on a manycore architecture





Applications security in manycore platform: from operating system to hypervisor

Mehdi Aichouch¹, Clément Devigne², Guy Gogniat³, Maria Mendez³

¹CEA, Saclay, ²LIP6, Jussieu, ³Lab-STICC, Lorient TSUNAMY Project (ANR)

CryptArchi'2015, Leuven, Belgium - June 29th, 2015





A. Performance (total execution time) of an

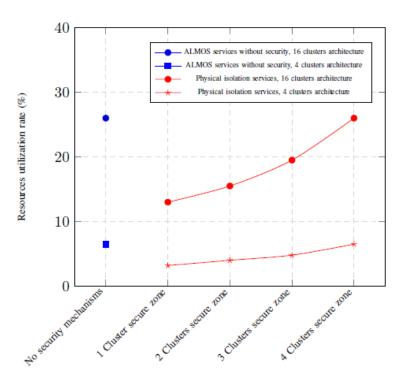
application intended to be physically isolated

2. Comparison between original and security enhanced ALMOS services with no architecture load.

25- ALMOS services without security Physical isolation services 20Millions of cycles 15105to security nechanisms 0 Cluster scoute rate 2 Chases score rone 3 Clusters scatte Ime A Cluses scale lone

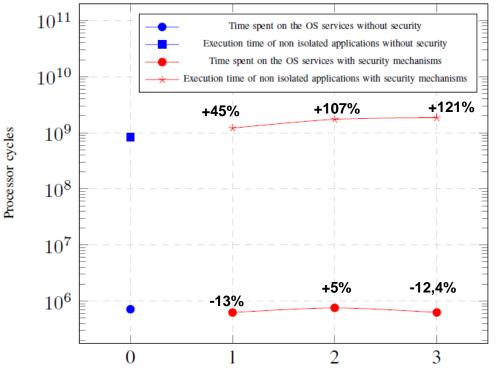
Cellist Labsticc

B. Resources utilization rate according to isolated scenarios





4. Comparison between original and security enhanced ALMOS services according to the number of applications physically isolated, 20 applications running on the 4x4 clusters platform



Number of applications physically isolated

